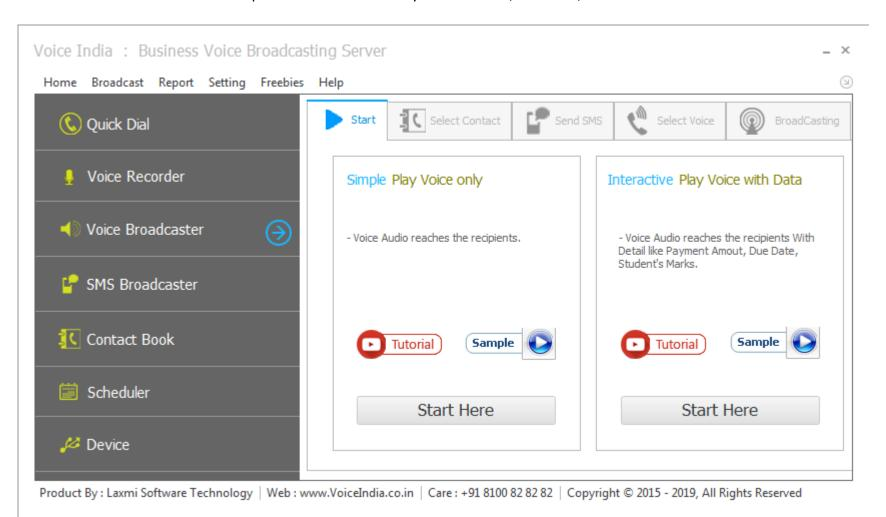
How to Use Voice Broadcaster (Interactive)

Step 1: - Voice Broadcaster

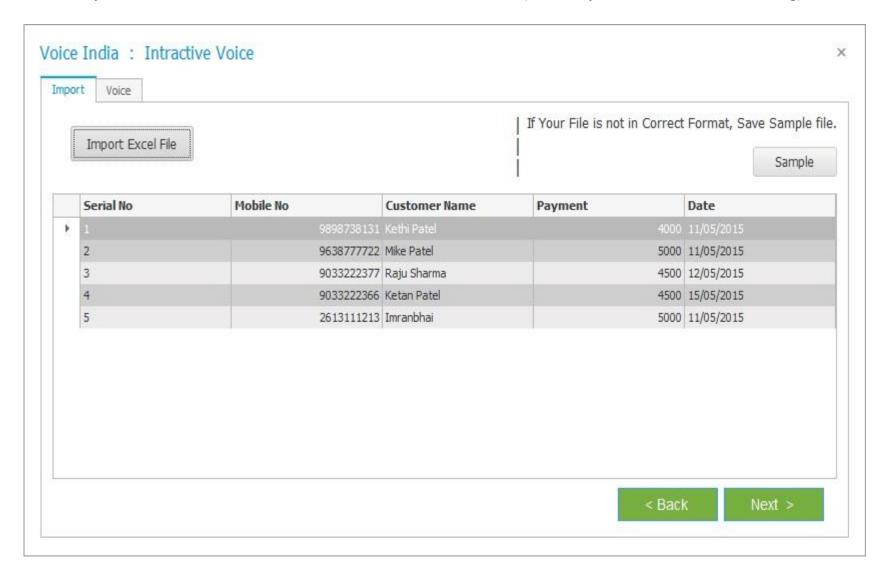
Voice Audio reaches the recipients with Detail like Payment Amount, Due Date, and Student's Marks.



Step 2:- Import Excel File

First you need to **import Excel** file that contain data.

Important note: - You need to excel file format with title of Column, (save sample file for better understanding).



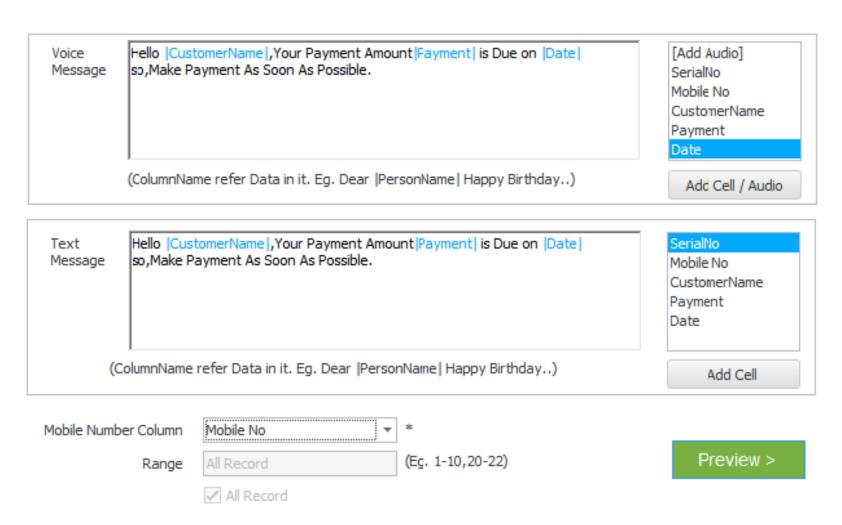
Step 3:- Generate Voice

Customize your Voice with Data that are stored in Excel,

Add cell add particular Column data in Voice,

After typing Message Select Column that Contain **Mobile No**. and Press **Preview** Button.

Generate Intractive ×



Step 4:- Preview Voice Message

You can see here that Message for all different number is customized here.

Also you can play Sample Voice for Particular.

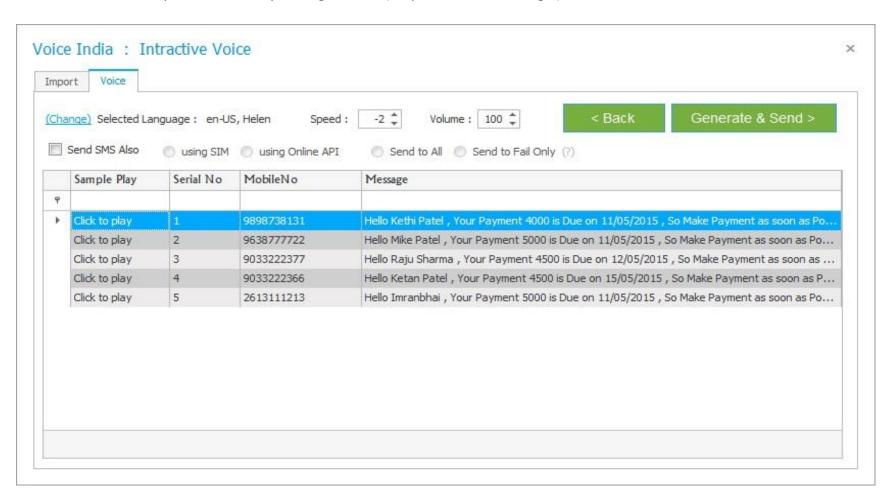
Check SMS also for Sending SMS with voice, (SMS text is Message that you are showing in Message Column.)

Speed: Tempo of speech, (gap between word or Speaking rate) you can increase or decrease using speed.

Volume: Sound level of Voice, You can manage here. (Normally leave default, 100) And, you must select way to send SMS.

From SIM: Consider charge as per network Operator charges.

From API: Setup Your API from your Login Panel. (Help > Client Online Login).



Change Language option Allow you to change Language.

- Offline TTS: (Recommended Option) Use Offline TTS (Text To Speech) for Your Message, no internet require. You can see here List of Voice installed on your System, for More Voice please Contact Support.
- **Online TTS:** Online TTS Send Your Text to Online and Download Voice for Your Message, this Technique require Internet, and can take Many times.

Select Language		×
Use Offline TTS		1
Catalan-Spain (Herena - Female,Adult)		
O Danish-Denmark (Helle - Female, Adult)		
English-India (Heera - Female, Adult)		
Spanish-Spain (Helena - Female, Adult)		
Swedish-Sweden (Hedvig - Female,Adult)		
Chinese-HongKong (HunYee - Female,Adult)		
	ок	

Step 5:- Generate & Send

Real time Tracking of Your Voice Broadcasting. Also you get Various Status like Calling, Ringing, Disconnect, Answer and Cut, Busy. And you also know your progress of your Voice Calls.

Pause: if you want pause call for some time, you can, after that you also resume.

Stop: if you want to Cancel Broadcast you can.

Skip Call: If you want to skip current Call you can.

